

OPT. PATIO DOOR

DINETTE

11'-3" X 15'-11"

-

OPT. 4' EXTENSION

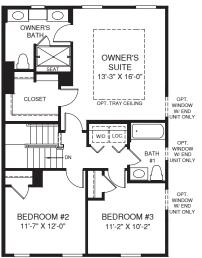
LIVING ROOM 14'-1" X 19'-0"

OPT. WINDOWS W/ END UNIT ONLY

KITCHEN 10'-3" X 16'-1"



OPT. OWNER'S BATH W/ SOAKING TUB & SHOWER W/ 4' EXT.



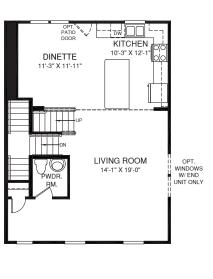
OPT. 4' EXTENSION



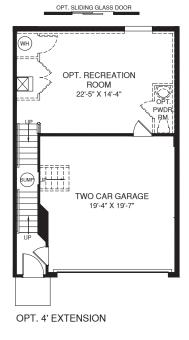


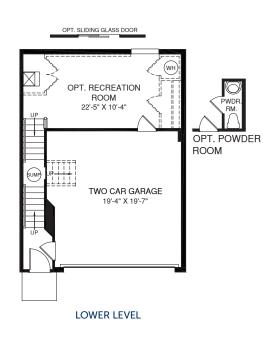


UPPER LEVEL



MAIN LEVEL







Although all illustrations and specifications are believed correct at the time of publication, the right is reserved to make changes, without notice or obligation. Windows, doors, ceilings, and room sizes may vary depending on the options and elevations selected. Optional items indicated are available at additional cost. This brochure is for illustrative purposes only and not part of a legal contract. It is recommended that the architectural blueprints be reserved for further clarification of references and ware and the presentable for complete information. Elevations shown are artist's concepts. Roor plans may vary per elevation. Ryan Homes reserves the right to make changes without notice or prior obligation. RY0422WEX0Fv03BLF COLRH

